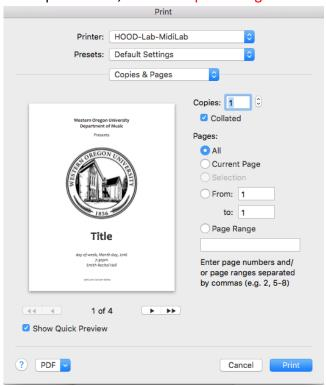
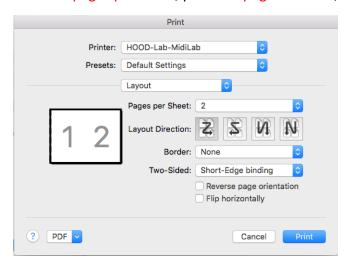
To print a program:

On a Mac:

In the print menu, click on Copies & Pages. Then chose Layout.



Chose 2 pages per sheet, print the pages in order, and short-edge binding.

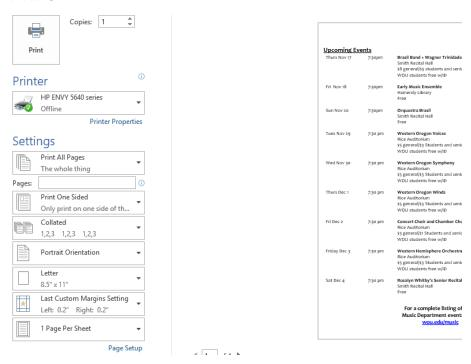


Your program should print with a breeze!

On a PC:

In the print menu, 1 Page Per Sheet, and change it to 2 pages per sheet.

Print



Click on Print One Sided, and change to Print on Both Pages (flip on short edge).

Your screen should look like this!

